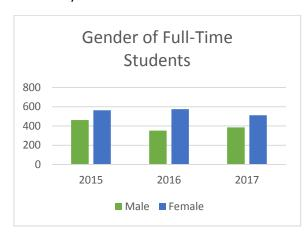
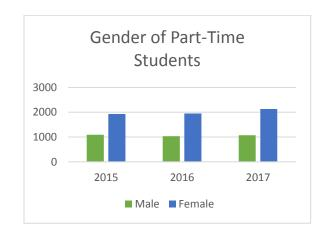


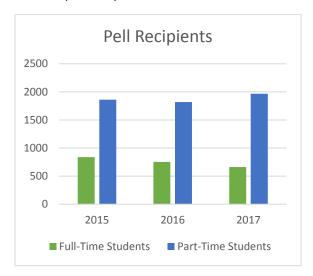
## STUDENT DEMOGRAPHIC DATA

## **Gender by Enrollment Status**

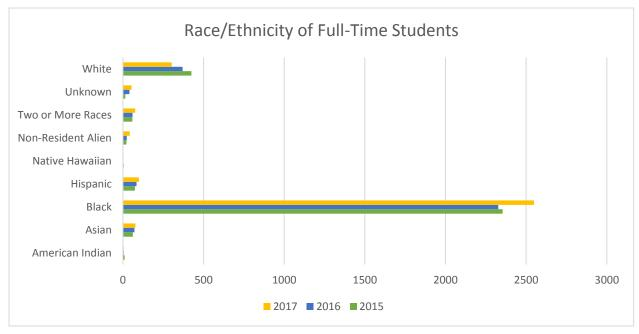


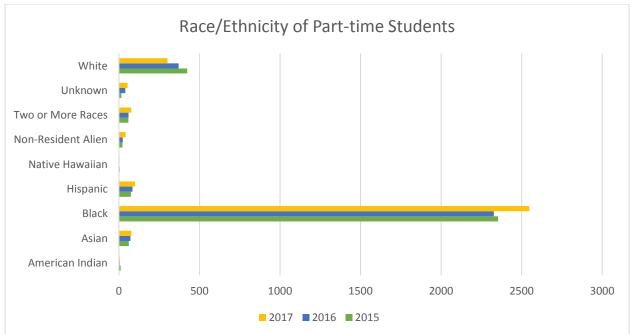


## Pell Recipients by Enrollment Status



## Race/Ethnicity by Enrollment Status





For detailed information or to ask questions, contact the Office of Institutional Effectiveness & Technology, Dr. Mariam Dittmann, Vice President. (dittmannm@gptc.edu)

Data Source: KMS Reports DC307 and DC 344 by Academic Year.